



CCF Series



Features

- 35W Low Profile Canopy Fixture
- Indoor & outdoor IP67 rating
- High power CREE™ XM LED
- Digital Driver with 3 Way Protection
- Cast aluminum Housing Provides Exceptional Thermal Capability & Protection
- 65,000hrs L70 at 25°C Ambient







Product Specifications


Model	Power	LED Type	ССТ	Efficacy	Luminous Flux	Beam Angle	IP Level	Input	Size
LR-CCF-35-55A	35 W	XM CREE™	5500-6500K (4500K- 5500K Option)	≥89lm/W	3100lm	140°Vx140°H	IP67	AC85-277V	252x252 x110mm
LR-CCF-35-55C	35 W	XM CREE™	5500-6500K (4500K- 5500K Option)	≥89m/W	3100lm	140°Vx140°H	IP67	AC180-528V	252x252 x110mm

Electrical Specifications


Power Input: AC85-277V
AC180-528V (Option)
Power Factor: ≥96
THD: ≤17% @ full Load
Dimming: Yes optional

LED Canopy FIXTURE

Product Specifications



CREE XM ™ HP LED



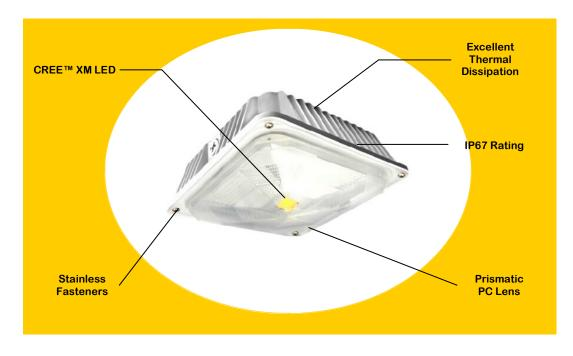
Exceptional Thermal Dissipation



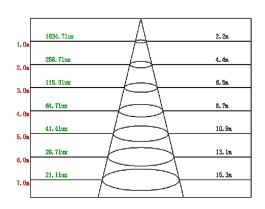
Custom Cast Aluminum Housing for Solid Protection



Digital Driver with 3 way protection

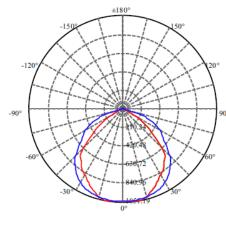


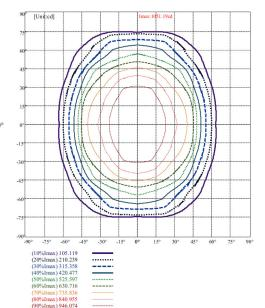
Light Distribution



The specifications in this brochure are representative and must not be interpreted as a guarantee of individual product performance and/or characteristics.

LEDRays Inc. has a policy of continuous advancements & development specifications may change without notice. Please contact your rep for updates.





LUMIAAGENCY